



# GENDER PAY GAP REPORT

2021

Published March 2022

## INTRODUCTION



Rt Hon Sir Ernest Ryder, Master, Pembroke College Oxford

Pembroke College aspires to be an inclusive community and seeks to recruit and retain the brightest academic minds, as well as professional and support staff who are encouraged in their personal development and treated fairly.

The Governing Body has set out an Equality Policy for the College and requires equitable treatment of all staff regardless of their gender or other protected characteristics.

As we now publish our gender pay gap statistics for 2021, in line with the requirements of The Equality Act 2010, I confirm that these are accurate.

# GENDER PAY GAP REPORTING

The Equality Act 2010 requires all organisations of 250 or more employees to report on their gender pay gap, as well as the proportion of the workforce who are male and female in each pay quartile. There is also a requirement to report on relative sizes of bonus payments, but as Pembroke does not pay bonuses there is no data included here on the latter point.

The statistics in this report are calculated using a snapshot of data taken on 5th April 2021. On that date Pembroke had 360 employees, of whom 190 were male (53%) and 170 female (47%).

To take into account variations in working times the statistics presented are based on each employee's calculated hourly rate of pay. Both mean and median gaps have been calculated: the mean gap compares the mean average hourly rate paid to men and to women, and the median takes the middle pay rate in the male distribution and compares to the middle rate in the female distribution. Both mean and median pay gaps are then expressed as a percentage of the male mean and median hourly pay rates respectively.

### **STATISTICS**

# Pembroke's gender pay gap on 5<sup>th</sup> April 2021 was:

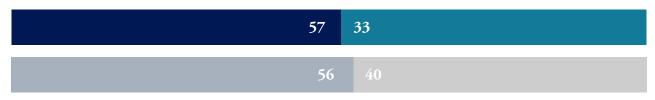
MEAN		MEDIAN	
16.7%		14.7%	
2020	13.0%	10.3%	

The proportion of male and female employees in the quartiles of the pay distribution was as follows (italics in brackets denote 2020 figures):

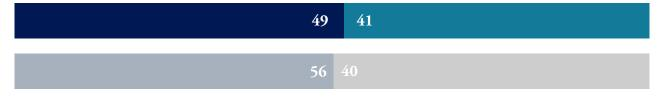
Quartile	% Male	% Female
Upper	63 (58)	37 (42)
Upper middle	54 (58)	46 (42)
Lower middle	57 (58)	43 (42)
Lower	37 (41)	63 (59)

The actual numbers of male and female employees in each of the quartiles of hourly pay rates was as follows (figures in shadow indicate 2020 figures for comparison):

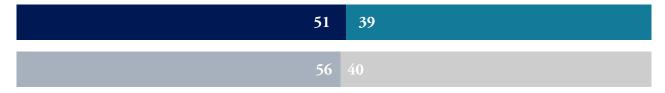
#### Upper quartile



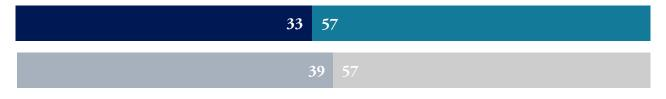
#### Upper middle



#### Lower middle



#### Lower quartile



No. Males No. Females

#### **ANALYSIS**

The main reason for the gender pay gap at Pembroke is the relatively large number of male senior academics who are paid in the upper quartile of hourly pay rates, and the relatively large number of female support staff who are paid in the lower quartile of hourly pay rates. This produces a positive gender pay gap for our core staff.

Our figures also include the pay rates for external tutors (124 of them this year = 34% of employees). These are academic staff (at a variety of levels of seniority) who are engaged, sometimes on a short term basis, to meet the changing needs of our student community, to supply teaching in specialist areas. So, inevitably, from year to year the balance of genders employed, and the rates at which they are paid, will vary, as appropriate adjustments are made.

The 2021 figures see the impact of our change of Master (Head of College and most highly paid employee) from female to male. The College is a relatively small organisation and therefore individual changes like this will impact our overall figures more than may be the case elsewhere.

We expect to continue to see variation in the gap each year. It would take some years to see a persistent significant narrowing of the overall gap as the highest paid roles in College are held by permanent academic appointments which have a low turnover rate. The lower quartile roles which are dominated by female employees also often attract long-serving members of staff. Pembroke aims to treat all staff well and benefits from significant periods of service from employees, even in support staff areas where other employers may see relatively high turnover. When recruiting we make all efforts to encourage a diverse range of applicants.

#### **ACTIONS TAKEN**

We check annually that there is no pay disparity between genders where employees are carrying out the same jobs. The Governing Body continues to make it clear that the highest standards of openness and fairness are respected in the recruitment processes of the College.

In the past year the College, like all employers, has been significantly financially impacted by the restrictions on operation which were imposed during the global pandemic. The Governing Body prioritised the job security of employees and provided top-up to ensure that those employees who were furloughed received full pay. We implement the Living Wage Foundation's living wage increase each year as soon as possible after it is announced.

As we rebuild our operations, we have brought back to work all those who have been on furlough, and we will continue to invest in the training and development of female members of staff, mindful of opportunities to provide career and salary progression for them. Applications for flexible working are considered positively wherever possible, and our policy on this has been reviewed this year.

Pembroke remains fully committed to treating all job applicants and members of staff fairly and equally, regardless of their gender (or other protected characteristics). Personal development continues to be a priority in our management processes, and all HR procedures are kept under regular review. The highest standards are expected by the Governing Body.

Gender pay gap statistics will continue to be calculated annually, in line with the requirements of the Equality Act 2010, and each year the Governing Body will review and discuss the findings, mandating further investigations and changes as it sees fit.